

# **DAILY SPICES REPORT**

5 Apr 2024

- JEERA
- DHANIYA
- TURMERIC



Kedia Stocks & Commodities Research Pvt. Ltd.





#### **NCDEX Future Market Update**

Commodity	Expiry	Open	High	Low	Close	% Change
TURMERIC	19-Apr-24	16,874.00	17,036.00	16,624.00	16,786.00	-0.25
TURMERIC	20-Jun-24	17,500.00	17,600.00	17,216.00	17,386.00	0.00
JEERA	19-Apr-24	24,300.00	24,850.00	24,250.00	24,450.00	1.07
JEERA	20-May-24	23,650.00	23,990.00	23,460.00	23,530.00	0.32
DHANIYA	19-Apr-24	7,862.00	7,960.00	7,862.00	7,894.00	0.25
DHANIYA	20-May-24	7,958.00	8,056.00	7,958.00	7,978.00	0.15

# **Spot Market Update**

Commodity	Place	Price	% Chg
Jeera	उंझा	24,998.70	-0.16
Jeera	जोधपुर	26,000.00	0
Dhaniya	गोंडल	7,927.50	-0.14
Dhaniya	कोटा	8,063.40	0.02
Turmeric (Unpolished)	निजामाबाद	15,692.45	1.41
Turmeric (Farmer Polished)	निजामाबाद	16,395.90	0.2

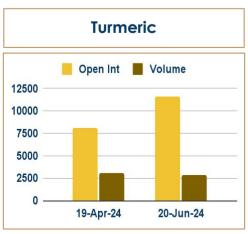
# **Currency Market Update**

Currency	Country	Rates
USDINR	India	83.46
USDCNY	China	7.23
USDBDT	Bangladesh	109.94
USDHKD	Hongkong	7.83
USDMYR	Malaysia	4.75
USDAED	UAE	3.67
EURUSD	Europe	1.08

# **Open Interest Snapshot**

Commodity	Expiry	% Change	% Oi Change	Oi Status
TURMERIC	19-Apr-24	-0.25	-12.33	Long Liquidation
TURMERIC	20-Jun-24	0.00	13.44	Fresh Selling
JEERA	19-Apr-24	1.07	-1.70	Short Covering
JEERA	20-May-24	0.32	11.09	Fresh Buying
DHANIYA	19-Apr-24	0.25	-3.62	Short Covering
DHANIYA	20-May-24	0.15	4.08	Fresh Buying

#### OI & Volume Chart





Open Int Volume

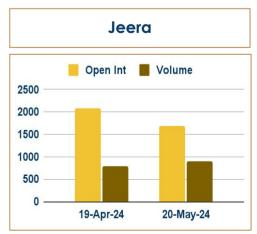
20000

15000

10000

19-Apr-24

20-May-24



Page No. 2











## **Technical Snapshot**



# BUY JEERA APR @ 24000 SL 23700 TGT 24500-24800. NCDEX

Spread JEERA MAY-APR -920.00

#### **Observations**

Jeera trading range for the day is 23920-25120.

Jeera gains on low level buying after prices dropped as there is a possibility of further increase in arrivals pressure.

There will be a huge increase in cumin exports, which will reach about 14-15 thousand tonnes in February 2024.

New arrivals have started in Gujarat since last 20-25 days and new arrivals have started in Rajasthan also since last 15 days.

In Unjha, a major spot market, the price ended at 24998.7 Rupees dropped by -0.16 percent.

#### **Trading Levels**

Commodity	Expiry	Close	R2	R1	PP	\$1	<b>S2</b>
JEERA	19-Apr-24	24,450.00	25120.00	24790.00	24520.00	24190.00	23920.00
JEERA	20-May-24	23,530.00	24190.00	23860.00	23660.00	23330.00	23130.00

Disclaimer: http://bit.ly/2ziDavw

Page No. 3









## **Technical Snapshot**



# BUY DHANIYA APR @ 7850 SL 7750 TGT 7950-8050. NCDEX

Spread

DHANIYA MAY-APR

84.00

#### **Observations**

Dhaniya trading range for the day is 7808-8004.

Dhaniya gains on low level recovery after prices dropped due to good arrivals

Daily arrival of 40000 bags witnessed in Ramganj mandi and around 20000 to 30000 bags coming in Kota.

Traders are reporting decline in yield highlighting the challenges faced in coriander cultivation

In Nov 2023 around 7,320.13 tonnes of dhaniya was imported as against 4,511.95 tonnes in Oct 2023 showing a rise of 62.23%.

#### **Trading Levels**

Commodity	Expiry	Close	R2	R1	PP	\$1	\$2
DHANIYA	19-Apr-24	7,894.00	8004.00	7950.00	7906.00	7852.00	7808.00
DHANIYA	20-May-24	7,978.00	8096.00	8038.00	7998.00	7940.00	7900.00

Disclaimer: http://bit.ly/2ziDavw

Page No. 4









# **Technical Snapshot**



# BUY TURMERIC APR @ 16500 SL 16200 TGT 16800-17200. NCDEX

**Spread** 

URMERIC JUN-APR

600.00

#### **Observations**

Turmeric trading range for the day is 16404-17228.

Turmeric prices dropped as new arrivals are expected from the Marathwada region in Maharashtra.

New crop supply has increased by over 25% in parts of Tamil Nadu, Telangana, and Andhra Pradesh

The Ministry of Agriculture first advance estimate for turmeric production in 2023-24 is estimated at 10.74 lakh tonnes

In Nizamabad, a major spot market, the price ended at 16395.9 Rupees gained by 0.2 percent.

#### **Trading Levels**

Commodity	Expiry	Close	R2	R1	PP	<b>S</b> 1	<b>S2</b>
TURMERIC	19-Apr-24	16,786.00	17228.00	17008.00	16816.00	16596.00	16404.00
TURMERIC	20-Jun-24	17,386.00	17784.00	17584.00	17400.00	17200.00	17016.00

Disclaimer: http://bit.ly/2ziDavw

Page No. 5

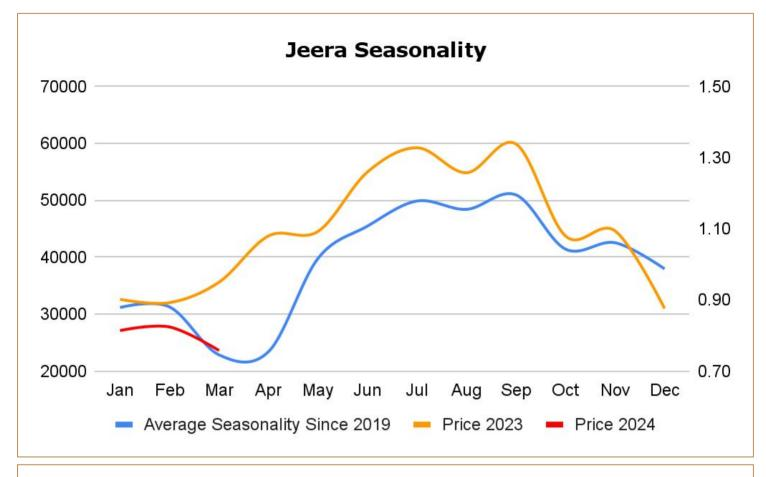


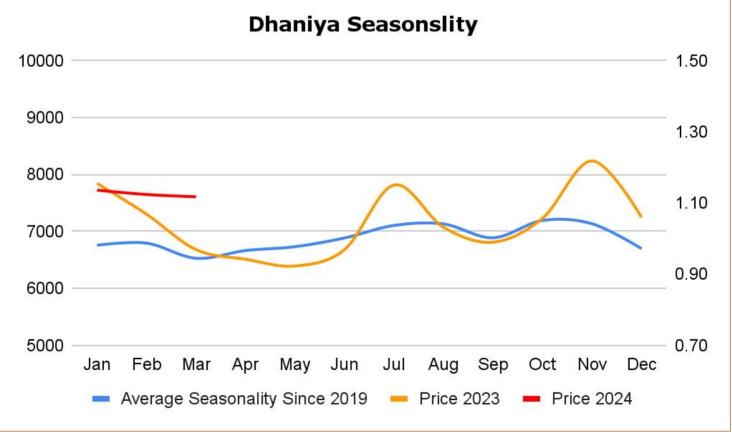












Disclaimer: http://bit.ly/2ziDavw

Page No. 6

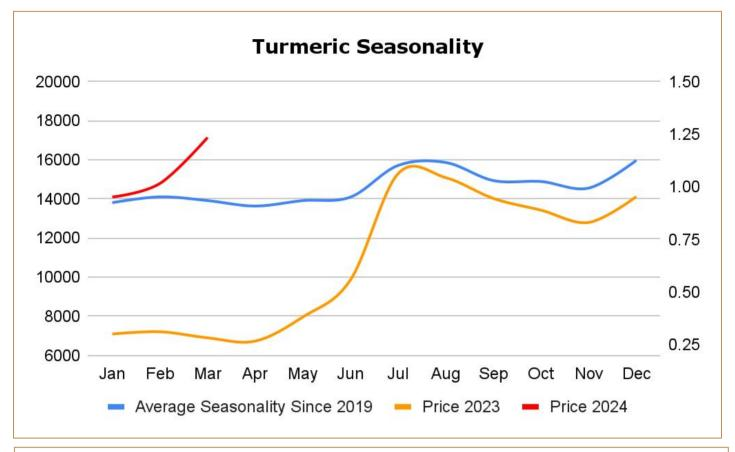


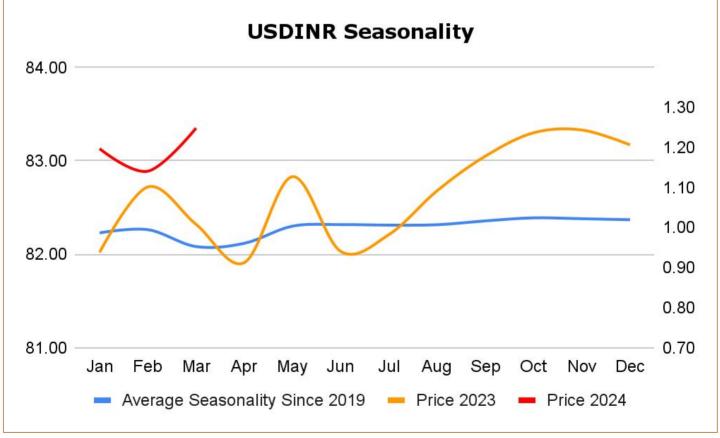












Disclaimer: http://bit.ly/2ziDavw















This Report is prepared and distributed by Kedia Stocks & Commodities Research Pvt Ltd. Our SEBI REGISTRATION NUMBER - INH000006156. for information purposes only. The recommendations, if any, made herein are expressions of views and/or opinions and should not be deemed or construed to be neither advice for the purpose of purchase or sale through KSCRPL nor any solicitation or offering of any investment /trading opportunity. These information/opinions/ views are not meant to serve as a professional investment guide for the readers. No action is solicited based upon the information provided herein. Recipients of this Report should rely on information/data arising out of their own investigations. Readers are advised to seek independent professional advice and arrive at an informed trading/investment decision before executing any trades or making any investments. This Report has been prepared on the basis of publicly available information, internally developed data and other sources believed by KSCRPL to be reliable. KSCRPL or its directors, employees, affiliates or representatives do not assume any responsibility for or warrant the accuracy, completeness, adequacy and reliability of such information/opinions/ views. While due care has been taken to ensure that the disclosures and opinions given are fair and reasonable, none of the directors, employees, affiliates or representatives of KSCRPL shall be liable for any direct, indirect, special, incidental, consequential, punitive or exemplary damages, including lost profits arising in any way whatsoever from the information/opinions/views contained in this Report. The possession, circulation and/or distribution of this Report may be restricted or regulated in certain jurisdictions by appropriate laws. No action has been or will be taken by KSCRPL in any jurisdiction (other than India), where any action for such purpose (s) is required. Accordingly, this Report shall not be possessed, circulated and/ or distributed in any such country or jurisdiction unless such action is in compliance with all applicable laws and regulations of such country or jurisdiction. KSCRPL requires such a recipient to inform himself about and to observe any restrictions at his own expense, without any liability to KSCRPL. Any dispute arising out of this Report shall be subject to the exclusive jurisdiction of the Courts in India.



# **KEDIA STOCKS & COMMODITIES RESEARCH PVT LTD**

Mumbai, India

SEBI REGISTRATION NUMBER - INHO00006156

For more details, please contact: +91 93234 06035 / 96195 51022

Email: info@kediaadvisory.com